
The Shed

The Shed is a place for people to come and help look after Durlston Country Park.



It is open every:

Monday at 10am until 3pm



Wednesday at 10am



until 4pm



You can do lots of different things, including woodworking, gardening, and arts & crafts.





Arrival

On arrival you will be greeted by a Ranger or Sheddie. These are the people who run the activities at the Shed and are there to help you.



Rangers wear green tops, and Sheddies have name badges. Speak to them if you have any questions or feel uncomfortable.



You may need to borrow some safety equipment such as gloves, boots or safety glasses.



Ask a Ranger or Sheddie if you would like to borrow a pair of ear defenders.



Access

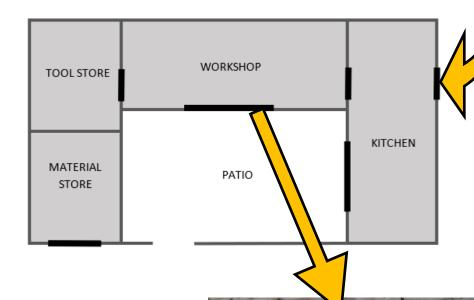
This is the main front door. It is wheelchair accessible and leads to the kitchen.

It is heavy to push open, so please knock and someone will open it for you.





The Shed has four rooms and an outdoor patio.



The sliding doors between the patio and workshop are easy to open and always unlocked.

Inside

The kitchen has seats to sit and relax and space to eat your lunch

It can get busy at times with people talking, making tea, and opening or closing the door.

The workshop is louder space with people using tools like saws, hammers, and drills.

The Rangers and Sheddies will show you how to do the activities.

Kitchen









Workshop





Outside

Outside there are gardening and woodworking areas.

It is quieter outside so tell a Ranger or Sheddie if you would prefer to work here.

Sometimes new people visit and may speak to you. Tell them to speak to a Ranger or Sheddie if you are not sure what to say.

Sometimes people visit the Shed with their pet dogs.







Toilet

The toilet is located in the green building next to the Shed.

After you use the toilet you put wood shavings in the toilet instead of using a flush.

Easy to read instructions can be found on the wall inside.

There is hand sanitiser to clean your hands.

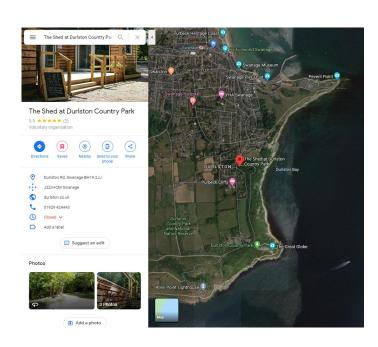






Location

You can find the Shed on Google Maps by searching 'The Shed at Durlston Country Park'



You can also ask for directions in the Castle or by calling the Rangers on 01929 424443



Parking is available near the Shed. Drive into the yard in front of the Shed and a Ranger will show you where to park.

